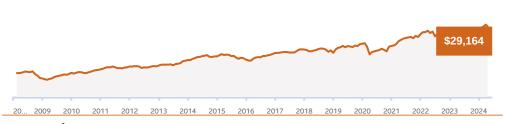


Sun Life MFS Diversified Income Fund

Key reasons to invest

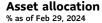
- A multi-asset, global balanced portfolio ideal as a retirement solution
- Six income-generating asset classes, including dividend-paying stocks, global REITs, U.S. high yield bonds, Canadian bonds, and emerging markets debt
- Targeted mix of 55% equities and 45% fixed income, with disciplined adjustments based on market conditions
- Pays a fixed monthly distribution for consistent income

Investment growth of \$10,000

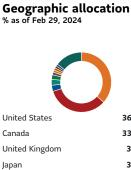


Compound returns

% as of M	ar 31, 20)24									
	1	mth	3 mth	6 mth	1 yr	- 3 yı	r 5y	r 10	yr	Since in	ception
Funds		2.5	4.7	12.1	10.2	8.9	7.	7 6	5.3		7.0
Calendar returns % as of Mar 31, 2024											
	YTD	2023	2022	2021	2020	2019	2018	2017	2016	2015	2014
Funds	4.7	7.6	1.8	23.0	-4.1	20.4	-6.9	7.6	17.5	-7.7	9.8
Distribu \$/Security											
		2023	2022	2021	2020	2019	2018	2017	2016	2015	2014
		0.8	0.8	0.4	0.4	0.5	0.5	0.3	0.2	0.3	0.2







France

China

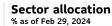
Mexico

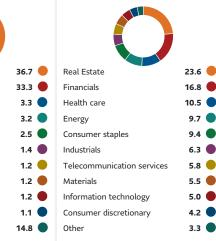
Brazil

Other

Singapore

Switzerland





Series F

Fund essentials

CIFSC category	Global Neutral Balanced
Inception date	Feb 15, 2008
Benchmark	Blended benchmark ¹
MER as of Jun 30, 2023	0.89%
Management fee	0.65%
Current Price as of Apr 19, 2024	\$15.6079
Fund assets as of Mar 31, 2024	\$232.6M
Number of holdings as of Feb 29, 2024	727
Distribution frequency	Monthly
Min initial investment	\$500
Min additional investment	\$50
Risk profile	_
	Low to medium
Fund codes NL	SUN 472

¹ 30% MSCI ACWI High Dividend Yield Index, 10% S&P/TSX Capped Composite Index, 15% FTSE/EPRA Nareit Developed Index, 17.5% FTSE Canada All Corporate Bond Index, 17.5% Bloomberg U.S. High Yield 2% Issuer Capped Index, 10% JPMorgan EMBI Global Diversified Index

Management Company

• SLGI Asset Management Inc.

Sub-advisors

• MFS Investment Management Canada Limited

Credit mix % as of Feb 29, 2024

,	
AAA	1.9
AA	10.0
А	21.0
BBB	27.5
BB	21.4
В	11.7
Below B	4.5

Risk & Statistics

Not Rated

as of Mar 31, 2024 Risk measures (3 years)	Funds
Annualized standard deviation	9.47
Alpha	4.91
Beta	0.9
R ²	64.88
Upside capture	105
Downside capture	62
Sharpe Ratio %	0.69

Fixed income Allocation % as of Feb 29, 2024

% as of Feb 29, 2024	
Corporate Bond	77.3
Government	19.3
Government-Related	2.3
Cash & Equivalents	1.0
Convertible	0.2
Agency Mortgage-Backed	0.0
Asset-Backed	0.0
Bank Loan	0.0
Commercial Mortgage-Backed	0.0
Covered Bond	0.0
Other	0.0

Fixed income characteristics % as of Feb 29, 2024

Yield to maturity	6.43%
Effective duration (years)	5.56
Average maturity (years)	11.35
Average credit quality	BBB

Top 10 Holdings (%) % as of Feb 29, 2024

Manulife Financial Corp	1.3
Prologis Inc	1.2
Canada (Government of)	1.1
AbbVie Inc	0.9
Equinix Inc	0.9
Canada (Government of)	0.9
Phillips 66	0.9
Kimberly-Clark Corp	0.8
Roche Holding AG	0.8
National Bank of Canada 2.237%	0.7

For questions, contact the Client Services team:

Hours: Monday to Friday, 8 a.m. - 8 p.m. ET

Phone: 1-877-344-1434

Fax: **1-855-329-7544**

Address:

SLGI Asset Management Inc., 1 York Street, Toronto, ON M5J 0B6

Email: info@sunlifeglobalinvestments.com

Commissions, trailing commissions, management fees and expenses all may be associated with mutual fund investments. Please read the prospectus before investing. For periods greater than one year, the indicated rates of return are the historical annual compounded total returns as of the date indicated including changes in unit value and reinvestment of all distributions and do not take into account sales, redemption, distribution or optional charges or income taxes payable by any security holder that would have reduced returns. Mutual funds are not guaranteed, their values change frequently and past performance may not be repeated.

2.1

Compound growth calculations are used only for the purpose of illustrating the effects of compound growth and are not intended to reflect the future value of any mutual fund or returns on investment in any mutual fund.

The payment of distributions is not guaranteed and may fluctuate. The payment of distributions should not be confused with a fund's performance, rate of return, or yield. Annual distributions paid as a result of capital gains realized by a fund and income and dividends earned by a fund are taxable in your hands in the year they are paid.

Sun Life Global Investments is a trade name of SLGI Asset Management Inc., Sun Life Assurance Company of Canada, and Sun Life Financial Trust Inc. SLGI Asset Management Inc. is the investment manager of the Sun Life Mutual Funds, Sun Life Granite Managed Solutions and Sun Life Private Investment Pools.