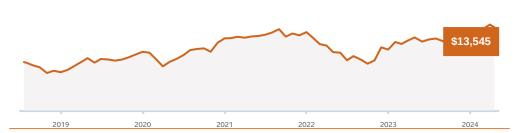


Sun Life JPMorgan International Equity Fund

Key reasons to invest

- An actively managed international equity fund with a tilt to larger companies
- · A high conviction portfolio focusing on stocks that offer the most attractive risk/reward outcome
- Takes a flexible approach not restricted to any region, style or sector, including emerging markets
- · Leverages extensive research capabilities to identify mis-priced stocks

Investment growth of \$10,000



Compound returns

% as of Mar 31, 2024

70 as or mar s	,,,							
	1 mth	3 mth	6 mth	1 yr	3 yr	5 yr	10 yr	Since inception
Funds	3.2	7.9	17.6	13.1	3.5	6.8		5.8

Calendar returns

% as of Mar 31, 2024

	YTD	2023	2022	2021	2020	2019	2018	2017	2016	2015	2014
Funds	7.9	13.7	-13.6	5.1	12.4	23.3	-10.7			_	_

Distributions

\$/Security

Other

Cash


Emg markets equity

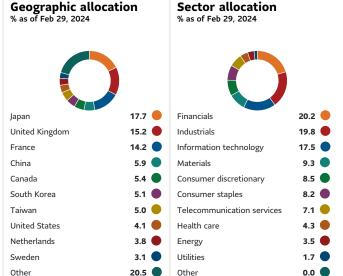
2023	2022	2021	2020	2019	2018	2017	2016	2015	2014	
0.3	0.2	0.1	0.1	0.2	0.0					

Asset allocation

% as of Feb 29, 2024







Series F

Fund essentials

CIFSC category	International Equity
Inception date	Jul 20, 2018
Benchmark	MSCI ACWI ex US Index C\$
MER as of Jun 30, 2023	1.10%
Management fee	0.85%
Current Price as of Apr 18, 2024	\$12.5018
Fund assets as of Dec 31, 2023	\$909.5M
Number of holdings as of Feb 29, 2024	52
Distribution frequency	Annually
Min initial investment	\$500
Min additional investment	\$50
Risk profile	Medium
Fund codes NL	SUN 1413 NL SUN U1413

Management Company

SLGI Asset Management Inc.

Sub-advisors

• JPMorgan Asset Management (Canada) Inc., Toronto, Ontario

Market capitalization % as of Feb 29, 2024

Giant	75.9
Large	21.5
Medium	2.6
Small	0.0

Risk & Statistics

Micro

as of Mar 31, 2024 Risk measures (3 years)	Funds
Annualized standard deviation	14.29
Alpha	-3.46
Beta	1.05
R ²	88.49
Upside capture	95
Downside capture	116
Sharpe Ratio %	0.13

Commissions, trailing commissions, management fees and expenses all may be associated with mutual fund investments. Please read the prospectus before investing. For periods greater than one year, the indicated rates of return are the historical annual compounded total returns as of the date indicated including changes in unit value and reinvestment of all distributions and do not take into account sales, redemption, distribution or optional charges or income taxes payable by any security holder that would have reduced returns. Mutual funds are not guaranteed, their values change frequently and past performance may not be repeated.

0.0

Compound growth calculations are used only for the purpose of illustrating the effects of compound growth and are not intended to reflect the future value of any mutual fund or returns on investment in any mutual fund.

The payment of distributions is not guaranteed and may fluctuate. The payment of distributions should not be confused with a fund's performance, rate of return, or yield. Annual distributions paid as a result of capital gains realized by a fund and income and dividends earned by a fund are taxable in your hands in the year they are paid.

Top 10 Holdings (%)

% as of Feb 29, 2024

Taiwan Semiconductor Manufacturing Co Ltd ADR	4.8
Shell	4.0
Samsung Electronics Co Ltd	3.7
ASML Holding NV	3.7
Tencent Holdings Ltd	3.6
BP PLC	2.9
Safran SA	2.7
RELX PLC	2.6
Shin-Etsu Chemical Co Ltd	2.5
Nestle SA	2.4

For questions, contact the Client Services team:

Hours

Monday to Friday, 8 a.m. - 8 p.m. ET

Phone:

1-877-344-1434

Fax:

1-855-329-7544

Address:

SLGI Asset Management Inc., 1 York Street, Toronto, ON M5J 0B6

Email:

info@sunlifeglobalinvestments.com

Sun Life Global Investments is a trade name of SLGI Asset Management Inc., Sun Life Assurance Company of Canada, and Sun Life Financial Trust Inc. SLGI Asset Management Inc. is the investment manager of the Sun Life Mutual Funds, Sun Life Granite Managed Solutions and Sun Life Private Investment Pools.