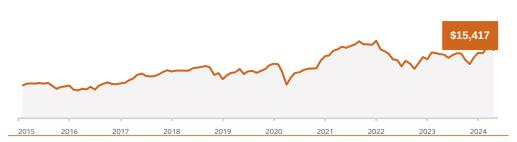


# Sun Life Schroder Global Mid Cap Fund

## Key reasons to invest

- · A diversified global mid-cap portfolio with a long-term focus
- · Aims to identify undervalued companies that can provide quality growth
- The investment approach is driven primarily by stock-picking and, to a lesser degree, allocating to the right global regions

# Investment growth of \$10,000



### **Compound returns**

% as of Mar 31, 2024

,, == = :		3 mth	6 mth	1 yr	3 yr	5 yr	10 yr	Since inception
Funds	2.1	7.6	16.1	9.1	1.2	6.1		5.4

#### Calendar returns

% as of Mar 31, 2024

	YTD	2023	2022	2021	2020	2019	2018	2017	2016	2015	2014
Funds	7.6	7.0	-16.8	16.3	8.7	21.4	-9.6	17.7	3.5	-0.2	_

Geographic allocation

# **Distributions**

\$/Security

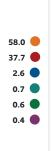
2023	2022	2021	2020	2019	2018	2017	2016	2015	2014
0.2	0.0	0.9	0.0		0.3	0.3	0.1	0.3	

# Asset allocation % as of Feb 29, 2024

as of Feb 29, 2024



U.S. equity
International equity
Cash
Canadian equity
Emg markets equity
Other

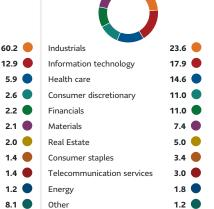




% as of Feb 29, 2024



# Sector allocation % as of Feb 29, 2024



#### Series F

#### **Fund essentials**

CIFSC category	G	ilobal Sı	mall/N	Aid Cap	Equity
Inception date				Feb 2	, 2015
Benchmark	MSC	I World	Smal	l Cap Ind	dex C\$
MER as of Jun 30, 2023					1.16%
Management fee					0.95%
Current Price as of Apr 17, 2024				\$12	2.7536
Fund assets as of Mar 31, 2024				\$8	46.4M
Number of holdings as of Feb 29, 2024					181
Distribution frequency				An	nually
Min initial investment					\$500
Min additional investme	ent				\$50
Risk profile				Medium	
Fund codes N	IL	SUN 49	90		

## **Management Company**

• SLGI Asset Management Inc.

#### **Sub-advisors**

• Schroder Investment Management North America Inc.

# Market capitalization % as of Feb 29, 2024

Giant	0.2
Large	5.1
Medium	28.3
Small	53.1
Micro	12.2

### Risk & Statistics

as of Mar 31, 2024 Risk measures (3 years)	Funds
Annualized standard deviation	14.95
Alpha	-4.92
Beta	1.05
R <sup>2</sup>	93.86
Upside capture	95
Downside capture	123
Sharpe Ratio %	-0.02

Commissions, trailing commissions, management fees and expenses all may be associated with mutual fund investments. Please read the prospectus before investing. For periods greater than one year, the indicated rates of return are the historical annual compounded total returns as of the date indicated including changes in unit value and reinvestment of all distributions and do not take into account sales, redemption, distribution or optional charges or income taxes payable by any security holder that would have reduced returns. Mutual funds are not guaranteed, their values change frequently and past performance may not be repeated.

Compound growth calculations are used only for the purpose of illustrating the effects of compound growth and are not intended to reflect the future value of any mutual fund or returns on investment in any mutual fund.

The payment of distributions is not guaranteed and may fluctuate. The payment of distributions should not be confused with a fund's performance, rate of return, or yield. Annual distributions paid as a result of capital gains realized by a fund and income and dividends earned by a fund are taxable in your hands in the year they are paid.

## Top 10 Holdings (%)

% as of Feb 29, 2024

ICU Medical Inc	1.8
Stericycle Inc	1.7
Kemper Corp	1.5
Lumentum Holdings Inc	1.5
LiveRamp Holdings Inc	1.4
Hexcel Corp	1.3
Aramark	1.2
Assurant Inc	1.2
Masimo Corp	1.2
Regal Rexnord Corp	1.2

For questions, contact the Client Services team:

Hours

Monday to Friday, 8 a.m. - 8 p.m. ET

Phone:

1-877-344-1434

Fax:

1-855-329-7544

Address:

SLGI Asset Management Inc., 1 York Street, Toronto, ON M5J 0B6

Email:

info@sunlifeglobalinvestments.com

Sun Life Global Investments is a trade name of SLGI Asset Management Inc., Sun Life Assurance Company of Canada, and Sun Life Financial Trust Inc. SLGI Asset Management Inc. is the investment manager of the Sun Life Mutual Funds, Sun Life Granite Managed Solutions and Sun Life Private Investment Pools.