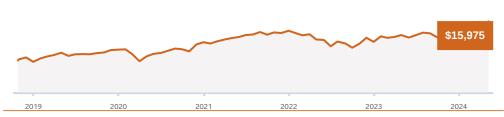


Sun Life Tactical Equity ETF Portfolio

Key reasons to invest

- · Access an all-in-one, managed portfolio that invests primarily in exchange traded funds (ETFs)
- · Designed for capital growth, through a strategic mix of equity investments
- Professionally diversified by equity sub-asset classes, geographies and ETF managers.
- Tactical adjustments allow the portfolio manager to manage risk and adapt to changing markets

Investment growth of \$10,000



Compound returns

		_				
%	as	٥f	Δnr	30	2024	

		3 mth	6 mth	1 yr	3 yr	5 yr	10 yr	Since inception
Funds	-2.1	5.5	16.4	12.1	5.1	6.8		8.2

Calendar returns

% as of Apr 30, 2024

•	YTD	2023	2022	2021	2020	2019	2018	2017	2016	2015	2014
Funds	6.1	14.3	-11.7	13.7	9.8	19.1	-3.1	_	_	_	_

Geographic allocation

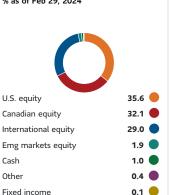
% as of Feb 29, 2024

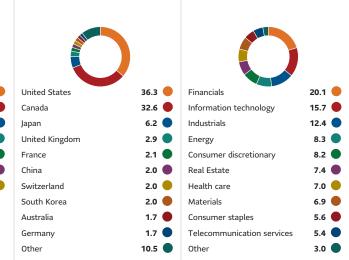
Distributions

\$/Security

2023	2022	2021	2020	2019	2018	2017	2016	2015	2014	
0.2	0.5	0.9	0.3	0.3	0.1					

Asset allocation % as of Feb 29, 2024





Sector allocation

% as of Feb 29, 2024

Series F

Fund essentials

CIFSC category	Global Equity
Inception date	Oct 26, 2018
Benchmark	Blended benchmark ¹
MER as of Dec 31, 2023	0.75%
Management fee	0.55%
Current Price as of May 7, 2024	\$13.1050
Fund assets as of Apr 30, 2024	\$23.0M
Number of holdings as of Feb 29, 2024	11
Distribution frequency	Annually
Min initial investment	\$500
Min additional investment	\$50
Risk profile	Low to medium
Fund codes NL	SUN 4400

¹ 31.5% S&P/TSX Capped Composite Index, 68.5% MSCI World C\$ Index

Management Company

SLGI Asset Management Inc.

Market capitalization

% as of Feb 29, 2024

Giant	40.6
Large	32.6
Medium	20.2
Small	5.8
Micro	0.8

Risk & Statistics

as of Mar 31, 2024	
Risk measures (3 years)	Funds
Annualized standard deviation	12.68
Alpha	-2.69
Beta	0.97
R^2	94.59
Upside capture	90
Downside capture	104
Sharpe Ratio %	0.35

Commissions, trailing commissions, management fees and expenses all may be associated with mutual fund investments. Please read the prospectus before investing. For periods greater than one year, the indicated rates of return are the historical annual compounded total returns as of the date indicated including changes in unit value and reinvestment of all distributions and do not take into account sales, redemption, distribution or optional charges or income taxes payable by any security holder that would have reduced returns. Mutual funds are not guaranteed, their values change frequently and past performance may not be repeated.

Compound growth calculations are used only for the purpose of illustrating the effects of compound growth and are not intended to reflect the future value of any mutual fund or returns on investment in any mutual fund.

The payment of distributions is not guaranteed and may fluctuate. The payment of distributions should not be confused with a fund's performance, rate of return, or yield. Annual distributions paid as a result of capital gains realized by a fund and income and dividends earned by a fund are taxable in your hands in the year they are paid.

Top 10 Holdings (%)

% as of Feb 29, 2024

,,	
Sun Life BlackRock Cdn Composite Equity	31.1
iShares Core S&P 500 ETF	28.4
SPDR® Portfolio Developed Wld ex-US ETF	23.0
iShares Core MSCI Emerging Markets ETF	6.4
Vanguard Small-Cap ETF	3.2
Vanguard Real Estate ETF	2.6
Vanguard Global ex-US Real Est ETF	2.4
Schwab International Small-Cap Eq ETF™	1.7
Xtrackers Harvest CSI 300 China A ETF	0.4

For questions, contact the Client Services team:

Hours

Monday to Friday, 8 a.m. - 8 p.m. ET

Phone:

1-877-344-1434

Fax:

1-855-329-7544

Address:

SLGI Asset Management Inc., 1 York Street, Toronto, ON M5J 0B6

Email:

info@sunlifeglobalinvestments.com

Sun Life Global Investments is a trade name of SLGI Asset Management Inc., Sun Life Assurance Company of Canada, and Sun Life Financial Trust Inc. SLGI Asset Management Inc. is the investment manager of the Sun Life Mutual Funds, Sun Life Granite Managed Solutions and Sun Life Private Investment Pools.